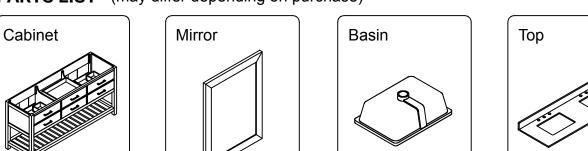


18~27"



PARTS LIST (may differ depending on purchase)



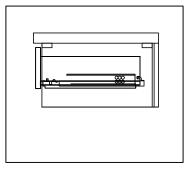
SKU: MD-2272

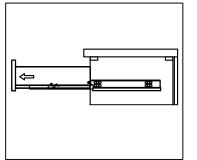
REV3.19.18

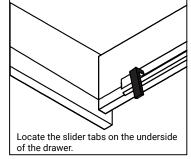
REQUIRED TOOLS



DRAWER REMOVAL







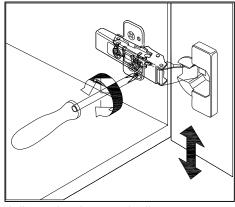
REMOVAL

- 1. Pull tabs toward center
- 2. Lift and pull drawer out

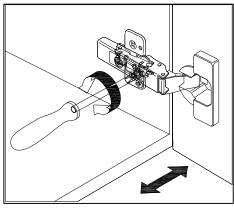
RE-INSTALL

- 1. Align drawer hole with slider stud
- 2. Push tabs back in to secure

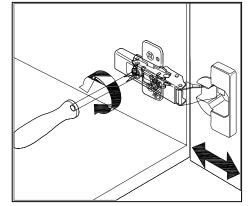
DOOR ADJUSTMENT



Adjusts the door vertically



Adjusts the door horizontally



Adjusts the door forward and backwards



SKU: MD-2272

REV3.19.18

